

LITPA LIGHTING CO. «Light-up your lives»



TABLE OF CONTENTS

> Our Mission

- Company Profile
 - ➢ History
 - Office Location
 - Factory Location
 - Operation Network
 - Export Countries
- ≻ Team
 - Product Design / Customized Product Design
 - ≻ R&D
 - Testing
 - Machinery
 - Manufacturing



TABLE OF CONTENTS

> Services

- Lighting Design
- Special Lighting Projects
- Customer Training
- Sales Services
- Supervision On Side

≻Quality

➢ Products

➢ References



OUR MISSION



- ✓ reasonably priced
- ✓ high-quality engineering
- ✓ extensive research





COMPANY PROFILE

LITPA

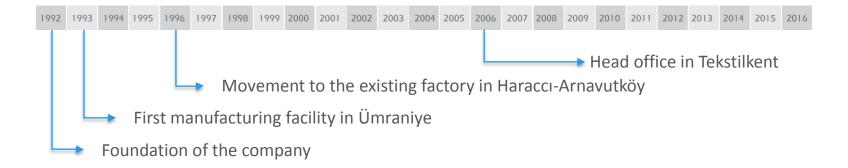
- ✓ was founded 1992 in Istanbul
- ✓ specializing in the manufacturing



- ✓ innovative, sustainable lighting solutions
- ✓ improve lighting quality, efficiency
- ✓ reduced energy consumption



COMPANY PROFILE/ HISTORY





COMPANY PROFILE/OFFICE LOCATION



Sales&Marketing(Koza Tower) ✓ Qualified expert team innovations, services and technology applications





COMPANY PROFILE/ FACTORY LOCATION





Existing factory 9000m² closed area





COMPANY PROFILE/ FACTORY LOCATION



New LED factory 5000 m² closed area







COMPANY PROFILE/ FACTORY LOCATION

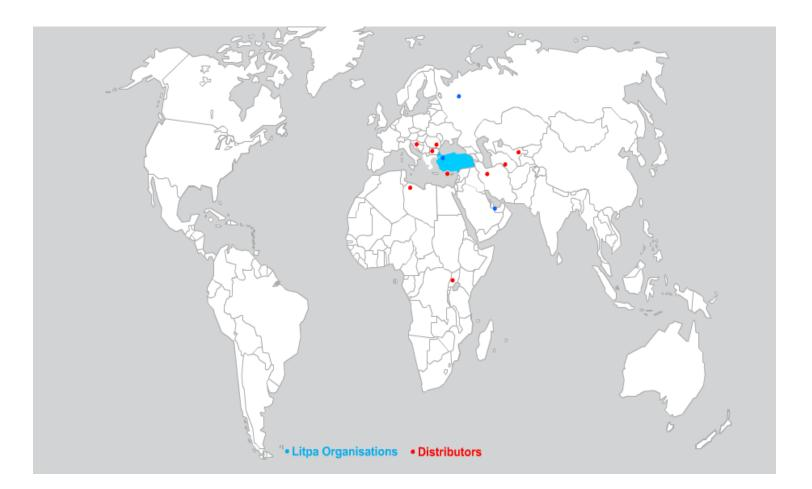








COMPANY PROFILE/ OPERATION NETWORK



EU, CIS and the Middle East



COMPANY PROFILE/ EXPORT COUNTRIES



EUROPE/EAST EUROPE BALKANS AFRICA/NORTH AFRICA

EUROPE CENTRAL ASIA MIDDLE EAST





- ✓ dedicated and highly experienced team of professionals
- ✓ product and service delivery to our customers worldwide

✓ deliver superior value to our customers





✓ building lasting relationships with our customers

- ✓ Product Design & R&D
- ✓ Testing
- ✓ Machinery
- ✓ Manufacturing



TEAM/ PRODUCT DESIGN & R&D

✓ human wellbeing

- ✓ creative and collaborative design philosophy
- ✓ aesthetics and functionality
- ✓ lighting design fitting perfectly to the given demands aesthetically, atmospherically, energy efficient
- ✓ customized product design
- ✓ a great deal of importance to R&D (Research and Development)



✓ open the doors of our new Light Laboratory for our new generation luminaires in July 2016.

✓ testing our luminaires;
 photometric, radiometric, electrical, thermal and
 life test data of the highest quality

✓ luminaire performance consultation



LİTPA

TEAM/ MACHINERY

Our machinery consists of:

- > 17 eccentric press
- > 11 bending press
- ➤ 5 milling cutter
- ➤ 5 guillotine shears
- ➤ 5 centering drill
- ➤ 4 roller
- oller
- electro-erosion machine and injection machine
- > 1 Polyurethane Sealing Machine

For new LED factory many production machines are in progress.





TEAM/ MANUFACTURING

- ✓ meticulous quality-control
- ✓ global standards



- ✓ highest specifications of quality and performance
- ✓ environmentally friendly solutions
- ✓ easy installation



SERVICES

Thanks to our highly skilled services team, we can also give full support to our clients with high quality services.

- ✓ Lighting Design
 ✓ Special Lighting Projects
 ✓ Customer Training
 ✓ Sales Services
- Supervision On Side

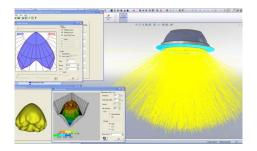


SERVICES/ LIGHTING DESIGN

✓ aesthetical and technical longevity

- ✓ offer customized solutions
- ✓ architects, technicians and engineers
- ✓ our creative and technical teams work together







SERVICES/ CUSTOMER TRAINING

- ✓ training for our employees and customers
- ✓ improve knowledge of and creativity
- ✓ achieve maximum customer satisfaction
- ✓ experience light at work, attend workshops
- ✓ educate our staff, recognize their achievement
- ✓ strengthen their knowledge of lighting fundamentals



SERVICES/ SALES SERVICES

✓ detailed product knowledge

✓ suitable lighting solution at a competitive price

İΤΡ

✓ simplicity and effectiveness

✓ confidence



SERVICES/ SUPERVISION ON SIDE

 \checkmark Our close relationship with our customer

✓ LITPA employees on site

✓ round-the-clock customer service

✓ quick delivery of replacement parts and accessories







✓ appropriate to the international standards

✓ ISO9001:2000 Quality Management System

✓ TSE, CE, GOST-R, UKR SEPRO and ENEC quality certificates



PRODUCTS



- Decoratives
- Downlight
- Wall Fixtures
- Suspended Ceiling Fixtures
- Surface Mounted Downlight
- Waterproof
- Canopy Fixtures
- Industrial Fixtures
- Emergency Fixtures
- Street Fixtures

- Indirect Fixtures
- Surface Mounted Fixtures
- Cleanroom Fixtures
- Basic Batten Fixtures
- Trunking Systems
- Urban
- Ground Fixtures
- Floodlight
- Underwater Fixtures
- Wallwasher Fixtures





STREET LIGHTING



Streetray - LYS





STREET LIGHTING




Streetray - LYS

- ✓ LYS 100 type of luminaires are planned to be used for M1 and M2 type roads
- ✓ LYS 50 type of luminaires are planned to be used for M2,M3 and M4 type roads
- LYS20 has been developed by Litpa to be used on M3, M4 types of roads
- Elegant bodies, excellent thermal performance, low energy consumption and superior optical properties





Ringa- RNY







Ringa- RNY

- ✓ **Durable** Walk ways- Pedestrian Areas
- ✓ Versatile- Outdoor Wall Luminaire
- ✓ Innovative-Outdoor Wall Luminaire
- ✓ **Flexible** Pendant Luminaires
- ✓ Efficient
- ✓ Reliable



RNY2



RNY4



Ringa- RNY

- ✓ Body: Aluminum injection painted with electrostatic paint
- ✓ LED: High efficient Multi-Power Led
- Cooler: Cooling from the surface of the aluminum body
- ✓ Optic: High efficient lenses; 21°-26°-45° 65° or Reflectors; 21° 30° 63° 90°
- ✓ Glass: Transparent tempered glass, ground with serigraphic printing
- ✓ Voltage: 220VAC
- ✓ **Colour:** Grey or RAL colour



RNW1



RNW2








Ringa- RNW

- Body: Aluminum injection painted with electrostatic paint
- ✓ **LED:** High efficient Mid-Power Led
- Cooler: Cooling from the surface of the aluminum body
- ✓ Diffuser: Acrylic opal homogeneous symmetrical light distribution
- ✓ Voltage: 220 240 VAC





RNS

Ringa- RNS

- Body: Aluminum injection, painted with electrostatic paint
- ✓ **LED:** High efficient Mid-Power Led
- Cooler: Cooling from the surface of the aluminum body
- Diffuser: Acrylic opal homogeneous symmetrical light distribution
- ✓ Voltage: 220 240 VAC



GROUND RECESSED LUMINAIRES

LİTPA



YLW

HYL





GROUND RECESSED LUMINAIRES



YLW

- ✓ They have a long lifetime thanks to their stainless steel frames, highly resistant heat-treated glasses and corrosion resistant aluminum bodies that can transfer heat easily.
- Different LEDs can create the color temperature of the light generated in the fixture.



GROUND RECESSED LUMINAIRES



HYL

- Ground recessed fixture series named HADES fixtures are designed for use in interior and exterior spaces and are extremely efficient fixtures for lighting of facades, walls, columns, and trees.
- ✓ High efficiency LEDs Increase the life of the fixtures and eliminates the heating problems.



FLOODLIGHTS













HERCULED

RTL








FLOODLIGHTS



- RTL projectors are manufactured with optical structure which can provide light from 10° to 45° in lighting of columns and wall surfaces.
- ✓ LEDs in white, red, green, blue and RGB colors are used and it is possible put on and off, dim and manage many fixtures with different scenarios from a single point by the DMX system specially produced by Litpa.



DOWNLIGHTS





DOWNLIGHTS






- High energy-efficient SHOPLED downlight fixtures can be used in many areas with the large usage area thereof including shops, hotels, restaurants, cafés, educational areas hospital and houses.
- ✓ COB LEDs furnish extremely good fixture efficiency and stable operation by virtue of high-efficient reflectors and coolers manufactured from aluminum material with high-grade heat transfer.



SUSPENDED CEILING LUMINAIRES



LEG-PR

HFC



LİTPA

SUSPENDED CEILING LUMINAIRES




LEG-PR HFC

- Suspended ceiling fixtures which have a wide range of use are produced such that they can give out the light both directly and indirectly.
- They may be used in a wide range of areas like offices, schools and hospitals.
- They are offered with a high level of permeatibility and reflection capacity which meet the needs of different spaces and also offer energy saving.



SURFACE MOUNTED LUMINAIRES



BLM

SLO





SURFACE MOUNTED LUMINAIRES








- They may be either installed on the surface or used as pendant fixtures depending on the field of use.
- Different models have been developed according to the need for light.
- They are fixtures which offer a high level of energy saving with their powerful Leds which are produced using the highest technology and high quality optical structures.



LINEAR LUMINAIRES





TKL




DFG





LINEAR LUMINAIRES



- Linear lighting fixtures which have such applications for the lighting of interios spaces like pendant, surface and suspended ceiling types offer aesthetical and flexible lighting solutions for the spaces to be lightened.
- A quite wide area of use is provided thanks to soft light provided by the fixtures.



INDUSTRIAL LUMINAIRES



ENDILED - LBS





LİTPA

INDUSTRIAL LUMINAIRES



LİTP

- ENDILED fixtures are high protection class aluminum bodied fixtures produced with extremely high technology.
- They are suitable for use in many areas of industry, such as production areas, storage areas and particularly in high-ceilinged places.



WATERPROOF LUMINAIRES





SERVICES/ SPECIAL LIGHTING PROJECTS

İΤΡ

- ✓ School and University,
- ✓ Convention centers,
- ✓ Hotels and restaurants
- ✓ Religious institutions,
- ✓ Corporate campuses and headquarters,
- ✓ Office complexes,
- ✓ Theaters
- ✓ Hospitals
- ✓ Airports,
- ✓ Shopping malls,
- ✓ Industrial areas
- ✓ Parks & Garden
- ✓ Subway
- ✓ Facade and Area Light



Piri Reis Maritime Faculty-Istanbul










Istanbul Medipol University







FMW Fevziye Işık University-Istanbul



TED College-Adana









Near East University-CYPRUS












Khanty Mansiysk University-Russia











Kyrgyzstan American University







CONVENTION CENTERS



Sütlüce Convention Center-İstanbul



Türkmenistan Convention Center



Sütlüce Convention Center-İstanbul



Antalya Expo Convention Center



LİTPA

HOTELS & RESTAURANTS



TFF Facility - Istanbul



Gloria Sports Arena



TFF Facility - Istanbul



Marriott Hotel & Restaurant - Istanbul



HOTELS & RESTAURANTS





RELIGIOUS INSTITUTION



Ortaköy Mosque/ Istanbul



Nuruosmaniye Mosque/ Istanbul



Valide Mosque/ Istanbul



Hala Sultan Mosque/ Cyprus



CORPORATE CAMPUSES AND HEADQUARTERS

Kuveyt Türk Participation Bank



Finansbank / Erzurum







Daihatsu – İstanbul



OFFICE COMPLEXES

Seluz Chemistry



Radore Data Center



Siemens / Gebze



Dentalprof






OFFICE COMPLEXES





THEATERS



Tyumen Theatre - Russia







Oncology Hospitals / Turkmenistan



LİTPA

Istanbul Medipol University







LİTPA

Near East University-CYPRUS









AIRPORTS




Atatürk Airport / İstanbul



Hawler Airport / Erbil



SHOPPING MALLS



Metropolis- Moscow



Metropolis-Moscow



Mega 2 Astana– Azerbaijan



INDUSTRIAL AREAS





Hürriyet Warehouse / Istanbul

OPET / Turkey



Diler Steel Factory / Gebze



Levi's / Çorlu



LİTPA

PARK & GARDENS





Antalya Expo







LİTPA

PARK & GARDENS





Antalya Expo








PARK & GARDENS





PARK & GARDENS



LİTPA

ROAD LIGHTING with LED





Antalya Expo








İTPA


ROAD LIGHTING with LED






LİTPA

ROAD LIGHTING with LED





SUBWAY



Marmaray – İstanbul



SUBWAY



Atatürk Oto Sanayi Metro Station



Seyrantepe Metro Station



İTÜ Metro Station



İTÜ Metro Station



LİTPA

FACADE and AREA





Minsk Hotel - BELLARUS



Ministry of Energy Asgabat

Tyumen Theatre -RUSSIA



Ice Hockey sports Area - RUSSIA




Carrefour - ISTANBUL



ітра

FACADE and AREA





Antalya EXPO- TURKEY







Litpa Lighting Co. Office:

Koza Plaza B Blok No: 6/20 Tekstilkent-Esenler/TURKEY

Haraççı – Hadımköy Yolu Cad. No: 15 Haraççı Mah. Arnavutköy – İstanbul / TURKEY

Factory:

Phone: +90 212 438 09 58 Fax : +90 212 438 09 57 Phone: +90 212 683 09 87 Fax : +90 212 683 09 92